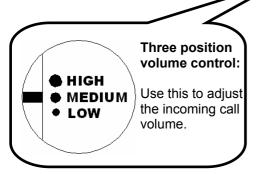


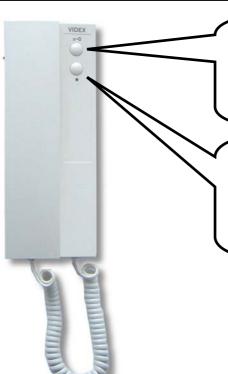
## DEX USER INSTRUCTION

# Art.3171 Telephone



**IMPORTANT NOTE:** The incoming call tone comes out of the telephone ear piece.

Do not hold the hook switch down while holding the telephone to your ear.



#### Door release/concierge button:

Pressing this button during a call will open the door. Pressing this at any other time will call the concierge (When facility is available).

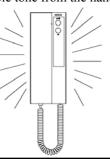
#### **Service Button:**

Normally Open Push Button which can be used to trigger other devices, such as gates, lights door strikes etc.

#### **ANSWERING A CALL**

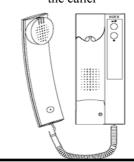
## STEP 1

An incoming call will be signalled by an audible tone from the handset



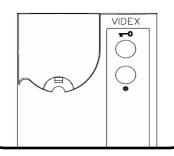
## STEP 2

Pick up the handset and speak with the caller



#### STEP 3

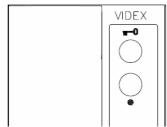
To open the door press the button
To end the call simply hang up



## **CALLING THE CONCIERGE**

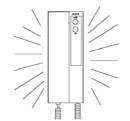
#### STEP 1

To call the concierge simply press the lock release button while the telephone is still on the cradle.



#### STEP 2

An audible tone will be heard from the handset to confirm the call has been received



#### STEP 3

When the handset rings answer the telephone, you will be speaking to the concierge.

