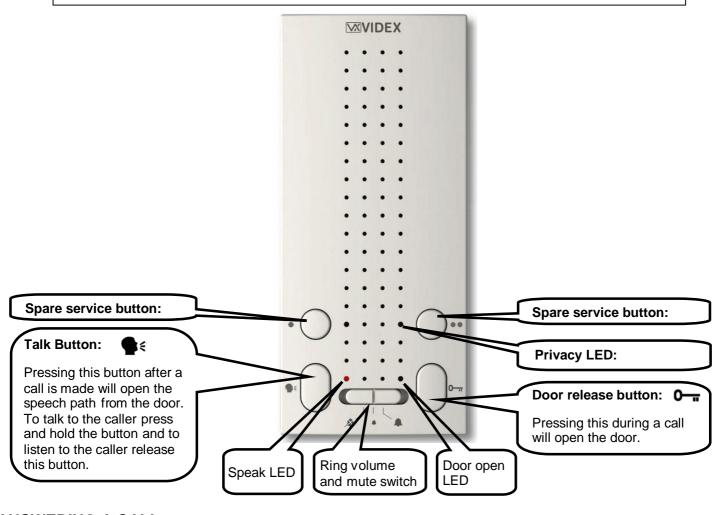


DEX USER INSTRUCTION

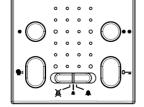
Art.5112 Eclipse intercom



ANSWERING A CALL

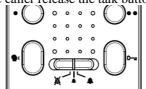
STEP 1

An incoming call will be signalled by an audible tone from the Eclipse audio intercom.



STEP 2

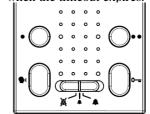
Press the talk button " to answer the call and activate simplex speech mode. To talk to the caller press and hold the talk button and to listen to the caller release the talk button.



STEP 3

To open the door press the O-m button.

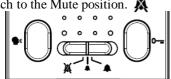
The eclipse intercom will switch off when the timeout expires.



USING THE PRIVACY FACILITY

STEP 1

To increase the volume of the call tone move the slide switch to the larger of the two bell symbols To activate the privacy facility move the slide switch to the Mute position.



STEP 2

To deactivate the privacy facility simply move the slide switch back to either the low or high call tone setting.

