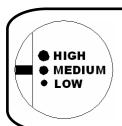


DEX USER INSTRUCTION

Art.3123 Telephone

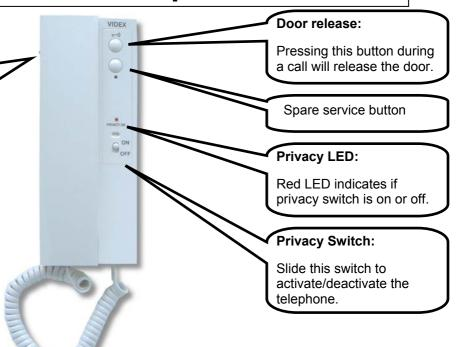


Three position volume control:

Use this to adjust the incoming call volume.

IMPORTANT NOTE: The incoming call tone comes out of the telephone ear piece.

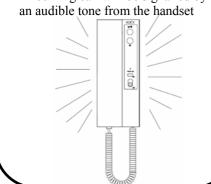
Do not hold the hook switch down while holding the telephone to your ear.



ANSWERING A CALL

STEP 1

An incoming call will be signalled by



STEP 2

Pick up the handset and speak with



STEP 3

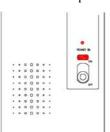
To open the door press the button
To end the call simply hang up



USING THE PRIVACY FACILITY

STEP 1

To activate the privacy facility (ie. No calls will be received) Move the slide switch to the OFF position, This will illuminate the privacy on LED.



STEP 2

To deactivate the privacy facility move the slide switch to the ON position. This will allow calls to be received and the privacy on LED will turn off.

